

TEXAS STUDENT DATA SYSTEM Field Coordination Network Update




- I. Background for TSDS studentGPS™ Dashboards
- II. Access to the Dashboards via TEAL and the Portal
- III. Dashboards Demonstration
- IV. Dates and Tasks Ahead
- V. Future FCN Meetings
- VI. Questions?



tsds Why studentGPS™ Dashboards?







- Initial dashboards based on national education research and review of best practices across the country
- Received and incorporated feedback on dashboard from 3,000 educators in Texas
- Enhancements to dashboards based on stakeholder feedback



tsäs View of the Whole Student



Attendance and **Discipline**

- Daily attendance and days absent
- Class period attendance

- Tardy rates
- Discipline



Assessments and Grades

- State assessments
- Language assessments
- Early reading

- District benchmarks
- Course / subject area grades
- Credit accumulation and 4x4



Academic **Potential**

- Advanced course potential
- College readiness indicators
- College entrance exams (SAT, ACT, PSAT)



Student Information

- Program participation
- **Enrollment dates**
- Contact information

- Key transcript data:
 - Current & historical courses, grades
 - TAKS and STAAR history

Key **Features:**

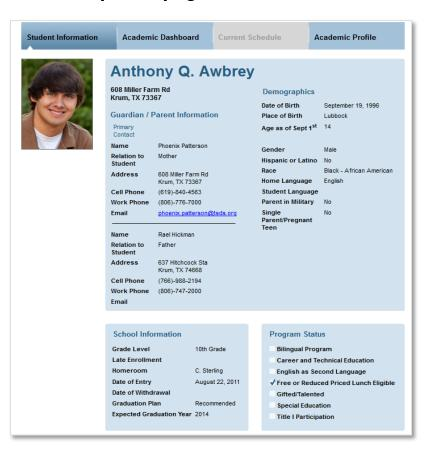
- Highlights trends over time and flags negative trends
- Easily drill down for more detail (e.g., detail, historical data, student exception lists)
- Highlights where students are not meeting performance goals



tsds Convenient Access to Key Information

It can take 10 – 15 screens in the student information and other systems combined to get the information on the dashboard student profile page

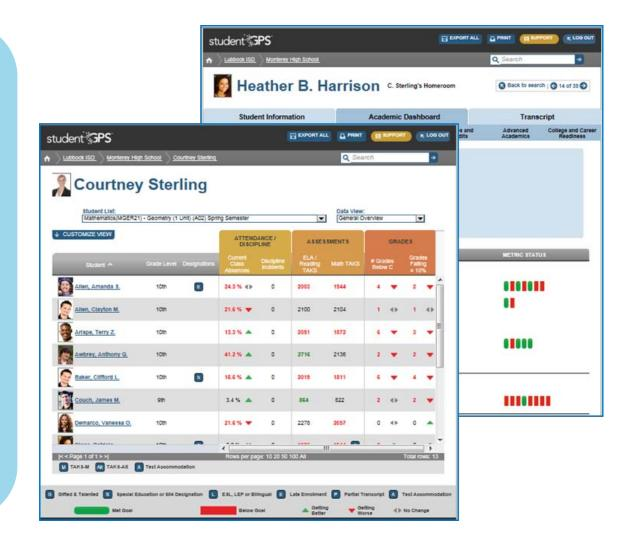






tsds Designed to Support Teacher Planning

- Provides access to historical, timely, and predictive information
- •Pulls from source multiple source systems
- Data updates nightly
- Format is user friendly and intuitive






tsis 7 LEAs with studentGPS™ Dashboards





tsäs Viewed as a Valuable Tool



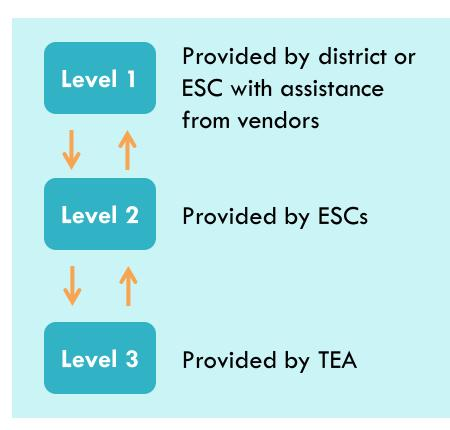




100% of Lubbock ISD and 98% of PSJA ISD users said they are likely or very likely to recommend the dashboards to their colleagues



TSDS Support Model for Dashboards



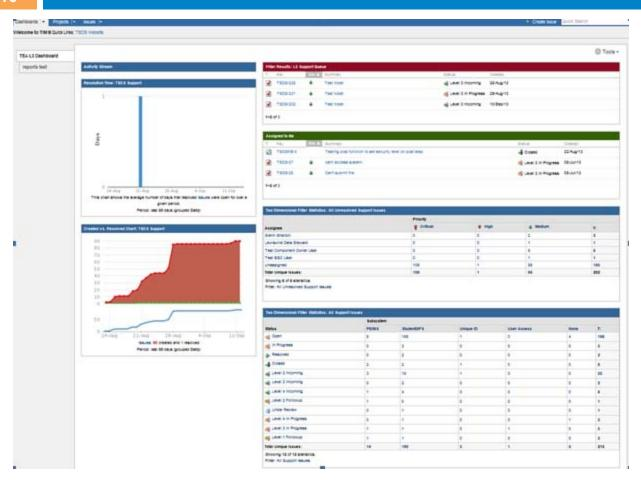
studentGPSTM Dashboards use the TSDS support model:

- •3 levels of support
- •TIMS for incident management
- •Additional support staff provided with assistance from the Michael and Susan Dell Foundation



TIMS – Incident Management Online

10



Dashboards users will request assistance via the TSDS Incident Management System – accessed by the "Support" link in the TSDS Portal.



- I. Background for TSDS studentGPSTM Dashboards
- II. Access to the Dashboards via TEAL and the Portal
- III. Dashboards Demonstration
- IV. Dates and Tasks Ahead
- V. Future FCN Meetings
- VI. Questions?



tsds TEAL → Portal → studentGPS

Unique ID UID

TEAL

Portal



Dashboards

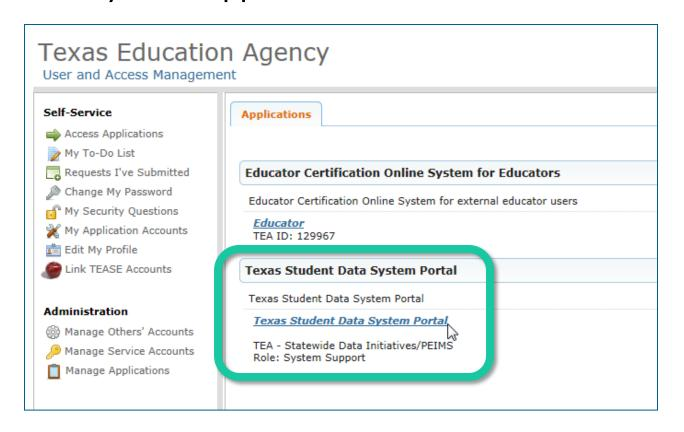
student GPS

PEIMS



tsäs TSDS Portal – Entry to Dashboards

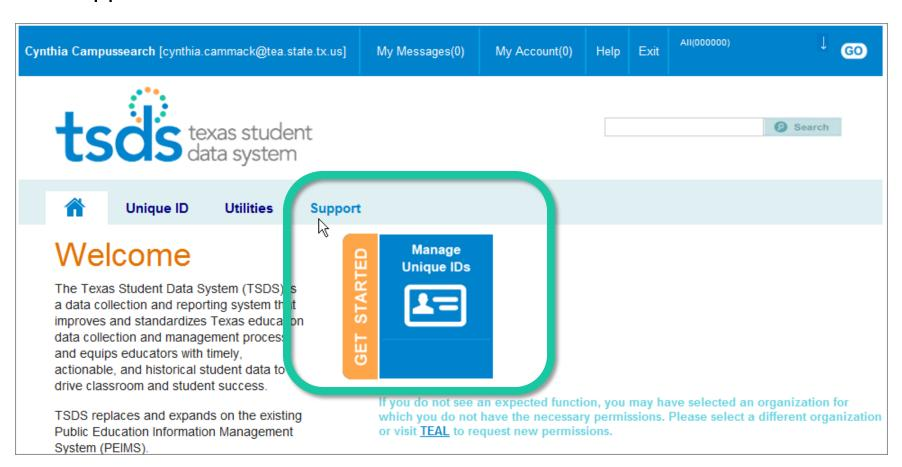
Portal is the only TSDS application link the user sees in TEAL





To Portal for Dashboards or Support

Use Portal buttons or quick links to access the Dashboards, TIMS (Support) or other TSDS applications.





studentGPS™ Dashboards Access

15



Dashboards student SPS

Request Roles

Through TEAL UI

LEA users who have been assigned a UID request Dashboard User role in TEAL

OR

Automated Process

LEA performs request for prospective dashboard users to be added

Confirm UIDs

Within Dashboards, users are matched with Unique ID to specific roles

Permissions Granted

Dashboard System
Administrator sets up LEA
users with Dashboardspecific roles and uploads
into DDM

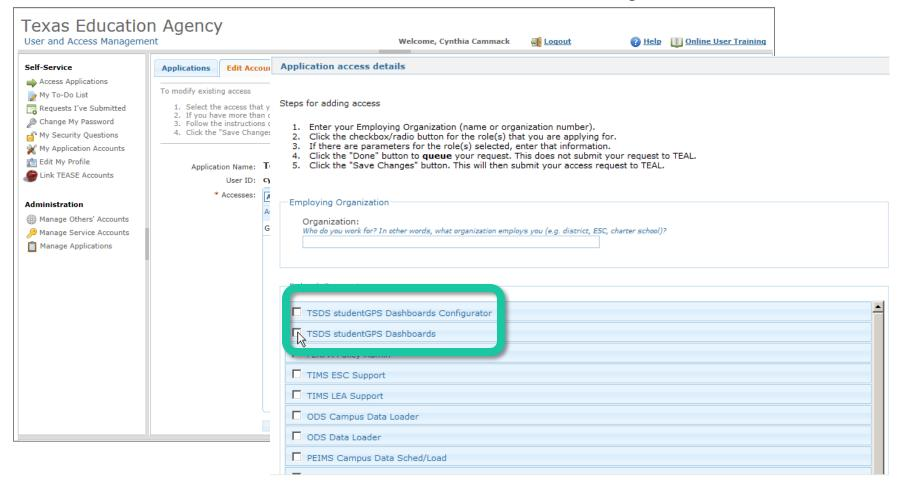




Generic TEAL Role Maps to LEA Roles

16

The Dashboards User role in TEAL is assigned to all.





- I. Background for TSDS studentGPS™ Dashboards
- II. Access to the Dashboards via TEAL and the Portal
- III. Dashboards Demonstration
- IV. Dates and Tasks Ahead
- V. Future FCN Meetings
- VI. Questions?



Demonstration of Dashboards: Overview

18

http://vimeo.com/47511948

TSDS Field Coordination Network 9/12/2013



- I. Background for TSDS studentGPS™ Dashboards
- II. Access to the Dashboards via TEAL and the Portal
- III. Dashboards Demonstration
- IV. Dates and Tasks Ahead
- V. Future FCN Meetings
- VI. Questions?



studentGPS[™] Dashboards LEA Training

- □ 18 hours of LEA studentGPS™ Dashboards Training
 - Conducted by ESC studentGPS[™] Dashboards Champions
 - Delivered during November, 2013 for Fall Early Adopters Dashboards Stewards
 - Delivered early February 2014 for Spring Early Adopters Dashboards Stewards



tsös Course Modules & Time

	Course 1	Course 2A	Course 2B	Course 3	Course 4	Course 5	Course 6	Course 7	Course 8	Course 9
	TSDS and studentGPS™ Dashboards Overview	studentGPS™ Dashboards 101 for Teachers and Specialists	studentGPS™ Dashboards for LEA and Campus Administrators	Leveraging the studentGPS™ Dashboards for Key Meetings	Monitoring Early Warning Indicators and Planning Interventions for At-Risk Students	Interventions for Students Struggling Academically	Individual Student Goal Setting	LEA and Campus Goal Setting	Train the Trainer Best Practices and Resources	Certification
	30 minutes	2 hours	2 hours	1 hour	2 hours	3 hours	1.5 hour	2 hours	3 hours	1 hour
ESC studentGPS™ Dashboards Champion	Х	Х	Х	Х	Х	Х	х	х	х	Х
LEA studentGPS™ Dashboards Steward (assumption is that the Steward will deliver training)	Х	Х	Х	Х	X	Х	Х	Х	Х	Optional
LEA School Board and Community	Х									
Superintendent	×		×					x		
LEA Administrators	Х		Х	Х	Х	Х	Х	Maybe (depends on LEA situation)		
Campus Administrators	Х		Х	Х	Х	Х	Х	Maybe (depends on LEA situation)		
Teachers, Specialists	Х	Х		Х	Х	Х	Х			
Counselors, LEA Employed Social Workers	х		х	х	х	х	х			

- Work with Early Adopter LEAs to identify Data Stewards and Dashboard Stewards
- Schedule local training
- Communicate to LEAs:
 - Relevant information from TEA webinars
 - Training dates
 - The need to review staff roles and map those to Dashboards roles
 - The need to alert source vendors (SIS, assessment) to ensure TEDS-compliant extracts can be provided
 - The need for a local staging area for housing extracts to be loaded to the DDM



- I. Background for TSDS studentGPSTM Dashboards
- II. Access to the Dashboards via TEAL and the Portal
- III. Dashboards Demonstration
- IV. Dates and Tasks Ahead
- V. Future FCN Meetings
- VI. Questions?





Future Topics for ESC Champion Meetings

- Preferences for next two meeting dates? Please vote...
- Which topic do you prefer to review next time we get together?
 - TSDS Support with TIMS
 - Plan for Training
 - LEA Rollout Planning
 - Other?



Questions?

26

www.TexasStudentDataSystem.org